

VDA-M

TWO OR THREE-CHANNEL AMPLIFIER





Main features:

- · Solution for:
 - Clamping Force measurement
 - Mold Protection
 - Cavity Pressure Profile monitoring
- Only one sensor mounted either on the tie-bar or on the toggle
- · Usable on injection molding machines with toggle lever

The amplifier VDA-M is a smart solution for clamping force measurement, mold protection and monitoring of the cavity pressure profile of injection molding machines with toggle lever.

The three-channel amplifier VDA-M measures all three parameters with only one sensor, which is mounted either on a tiebar or on the toggle, depending on the machine type. This is made possible by sophisticated digital amplifier electronics which, in addition to the output for the clamping force, also supplies high-resolution signals specially conditioned for the respective application for mold protection and evaluation of the cavity pressure profile.

TECHNICAL DATA

	Clamping force output (CF)	Mold protection output (MP)	Cavity pressure profile output (CPP)
Linearity	< ± 0.02% FS	< ± 0.02% FS	< ± 0.02% FS
Accuracy at room temperature (1)	< ± 0.2% FS	< ± 1% typ. (< ± 2% max.)	< ± 1% typ. (< ± 2% max.)
Signal input range (FS)	0.13.00 mV/V (1003000με)	0.020.10 mV/V (20100με)	0.020.10 mV/V (20100με)
Output resolution	16-Bit	16-Bit	16-Bit
Sampling rate	1 kHz	1 kHz	1 kHz
Low-pass filter	100 Hz	100 Hz	100 Hz
Case material	Aluminum anodized		
Reset time	see order code		
Reset voltage	1236 VDC		
Supply voltage	1236 VDC		
Power consumption	0.6W		
Allowed load	≥5 kΩ	≥5 kΩ	≥5 kΩ
Operating temperature range	-40+85°C		
Storage temperature range	-40+100°C		
Temperature effects	± 0.01% FS/°C	± 0.02% FS/°C	± 0.02% FS/°C
Weight	~160 g		
Protection class	IP65		
Output short circuit protection	Yes		
Reverse polarity protection	Yes		
Dielectric strenght (2)	250V		
EC Conformity A	According to Directive 2014/30/EU		

(1) incl. Non-linearity, Hysteresis, Repeatability, Zero-offset and Span-offset

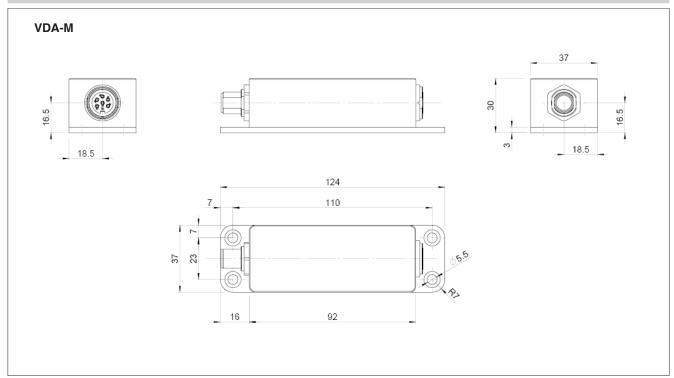
(2) Uses 50V 2J Voltage suppressor

The three output ranges are from 0 up to ± 12 V.

The amplifier has an integrated sensor cable breakage detection. In the event of an interruption in one or more sensor lines, the output voltage increases or decreases to a value $\pm 11.5V$... $\pm 12V$.

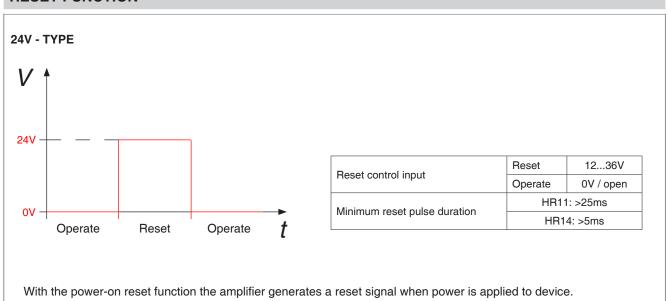
In order to properly use the cable breakage detection it is suggested to use the amplifier only in the range ±10.0V and to make sure that the amplifier is reset after every machine cycle.

DIMENSION



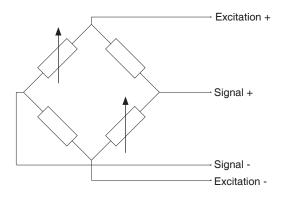
Dimensions in mm

RESET FUNCTION



ELECTRICAL CONNECTION SENSOR SIDE

Sensor 4/4 bridge M16 6-pin

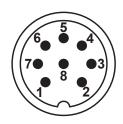




Connector PIN	Function	
1	Excitation +	
2	Excitation +	
3	Excitation -	
4	Signal +	
5	Signal -	
6	Excitation -	

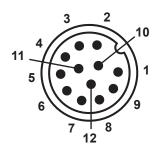
ELECTRICAL CONNECTION CONTROLLER SIDE

Controller M12 8-pin



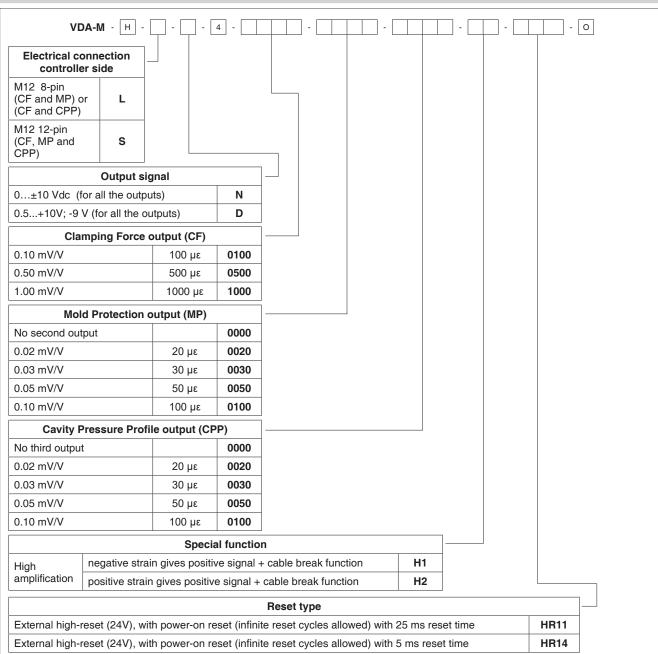
Connector PIN	Function	
1	Power 1236VDC	
2	CF Signal -	
3	Power GND	
4	CF Signal +	
5	Reset CF signal	
6	MP or CPP signal -	
7	MP or CPP signal +	
8	Reset MP or CPP Signal	

Controller M12 12-pin



Connector PIN	Function	
1	Power 1236VDC	
2	CF signal -	
3	Power GND	
4	CF signal +	
5	Reset CF signal	
6	MP signal -	
7	MP signal +	
8	Reset MP signal	
9	CPP signal -	
10	CPP signal +	
11	Reset CPP signal	
12	/	

ORDER CODE



ACCESSORIES

Description	Code	
Female connector M12 8-pin		TE-E-0591_00
	2m	F085191
Cable with famale assessment M40 0 min	5m	F085192
Cable with female connector M12 8-pin	10m	F085193
	15m	F085232
Female connector M12 12-pin		TE-E-0590_00
	2m	F085233
Cable with famale assessment M40 40 min	5m	F085234
Cable with female connector M12 12-pin	10m	F085236
	15m	F085237



Sensormate AG

Steigweg 8, - CH-8355 Aadorf, Switzerland ph: +41(0)52-2421818 - fax: +41(0)52-3661884 Internet: http://www.sensormate.ch

GEFRAN spa

via Sebina, 74 - 25050 PROVAGLIO D'ISEO (BS) - ITALY ph. +39 030 9888.1 - fax. +39 030 9839063 Internet: http://www.gefran.com

GEFRAN spa reserves the right to make any kind of design or functional modification at any moment without prior notice.