



# Radar sensor RaDec-D



- Microwave motion sensor with intelligent functions
- Reliable detection of people and vehicles
- Simplest adjustement of the sensing range
- Wall and ceiling mountable
- Version with direction detection and cross-traffic suppression

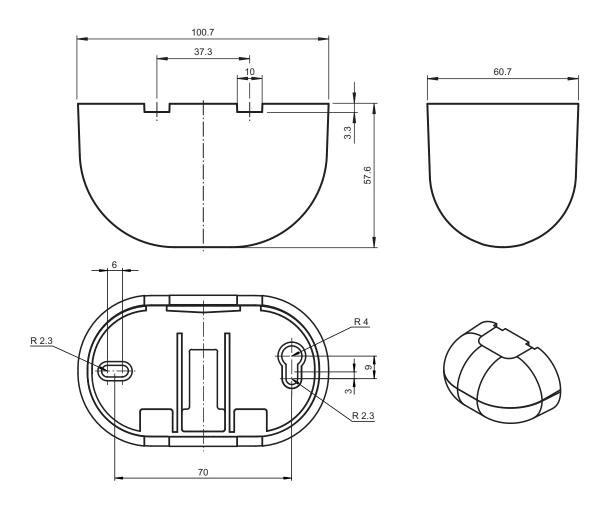
Standard radar motion sensor with additional functions, dynamic version with rotation direction monitoring, detection range 2 m x 4.5 m, max. installation height 4 m, black housing, relay contact output, cable connection



### **Function**

The RaDec series consists of affordable radar motion sensors that not only combine all the key requirements of door manufacturers in a compact, stylish device, but are also user friendly and easy to install. An integrated microprocessor with 24 GHz microwave technology ensures a high level of reliability, even in difficult conditions. What's more, the sensor offers two adjustable detection areas, different operating modes, and an installation height of up to 4 m, and operates in a temperature range of -20 °C ... +60 °C. The -D version features rotation direction monitoring; a cross-traffic suppression system can also be connected to this version.

### **Dimensions**




# **Technical Data**

General specifications		
Sensing range		broad: 2000x 4500 mm (DxW) at 2200 mm mounting height and 30° tilt angle narrow: 4500x 2000 mm (DxW) at 2200 mm mounting height and 30° tilt angle
Function principle		Microwave module
Detection speed		min. 0.1 m/s
Setting angle		0 90 $^{\circ}$ in 5 $^{\circ}$ increments
Operating frequency		24.15 24.25 GHz K-Band
Operating mode		Radar motion sensor
Transmitter radiated power (EIRP)		< 20 dBm
Functional safety related parameters		
MTTF <sub>d</sub>		300 a
Mission Time (T <sub>M</sub> )		20 a
Diagnostic Coverage (DC)		0 %
Indicators/operating means		
Function indicator		LED red
Control elements		potentiometer , DIP-switch for selection of operating modes
Control elements		sensitivity adjustment
Electrical specifications		
Operating voltage	$U_B$	12 36 V DC , 12 28 V AC
No-load supply current	I <sub>0</sub>	≤ 50 mA at 24 V DC
Power consumption	$P_0$	≤ 1.7 W
Output		
Switching type		NO/NC

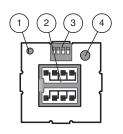
#### Technical Data Signal output Switching voltage max. 48 V AC / 48 V DC Switching current max. 0.5 A AC / 1 A DC Switching power max. 24 W / 60 VA De-energized delay $t_{\text{off}}$ Approvals and certificates 2014/53/EU This device can be used in all countries within the European Union. In other countries, all applicable national regulations must be observed. CE conformity **EAC** conformity TR CU 020/2011 FCC approval No - Use in North America is not permitted. **Ambient conditions** Operating temperature -20 ... 60 °C (-4 ... 140 °F) -30 ... 70 °C (-22 ... 158 °F) Storage temperature max. 90 % non-condensing Relative humidity **Mechanical specifications** Mounting height max. 4000 mm IP54 Degree of protection Connection Connecting cable 2.5 m included with delivery Material Housing black polycarbonate (PC) 130 g Mass **Dimensions** 101 mm x 60 mm x 59 mm Suitable series Series RaDec

## **Connection Assignment**

#### Option:



### **Assembly**





1	LED red
2	Antenna
3	DIP switch
4	Potentiometer
5	Connector



# **Accessories**

RaDec Weather Cap	Weather hood for radar sensors series RaDec
RMS/RaDec Ceiling Kit wh	Ceiling mount kit for radar sensors in the RMS and RaDec Series

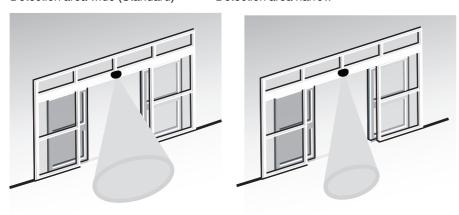
### **Function**

#### **Detection area**

A wide or narrow detection area can be set by turning the PCB.

Detection area wide (Standard) Det

Detection area narrow



The size of the detection area can be changed using the potentiometer.

With the standard locking discs (already fitted in supplied device) you can set the position of the inclination angle in 10° or 5° increments from 0° to 90°.

By using the supplied locking discs for an inclined detection area (e.g. in revolving doors) the detection field can be rotated 15° left or right.



### **Detection capabilities**

**Direction detection** 

With direction detection, it can be set whether the sensor should be triggered by forward movements only or by forward and backward movements.

Cross-traffic suppression

Cross traffic suppression allows for passers-by to be partially suppressed.

**Immunity** 

Immunity allows various external interferences, e.g. rain, vibrations and reflections to be minimized.

Relay contact switching mode

Relay contact when detection is active (NO)

Relay contact when detection is passive (NC)

The setting of the detection capabilities takes place with the DIP switch. The settings are checked by walking in the sensing area.

#### **Accessories**

Other suitable accessories can be found at www.pepperl-fuchs.com

### **Function Principle**

Radar sensor RaDec-D

Radar sensors are microwave sensors that adopt the principle of Doppler radar. The most important requirement for microwave detection is that the object to be detected is moving. Applications include controlling automatic doors and gates.

The sensor emits microwaves of a defined frequency in order to detect people and large objects moving at speeds between 100 mm/sec. and 5 m/sec. Stationary people or objects are not detected. Based on the latest 24 GHz technology with integrated microprocessor control, these sensors provide a high level of reliability, even in difficult operating conditions. The 24 GHz frequency, known as the 'K-band,' is reserved by CETECOM for this application area worldwide.

The direction detection function makes it possible to distinguish whether persons are moving towards the door or away from it. It is necessary to trigger the opening impulse if people are approaching the door. The sensor ignores objects that are moving away. Cross-traffic suppression serves a similar purpose. Automatic doors are often opened when a pedestrian walks too close to a shop window or a building facade. The cross-traffic suppression function can avoid this, because microwave technology combined with the microprocessor evaluation unit accurately detects these directions of motion. Both functions noticeably quiet the door area, increase the lifetime of the door mechanism, and in doing so help save energy.

### **Application**

- Opening impulse sensors for automatic doors and industrial doors
- · Monitoring approach areas to elevators
- Motion sensors for people and objects
- Impulse sensors for escalators